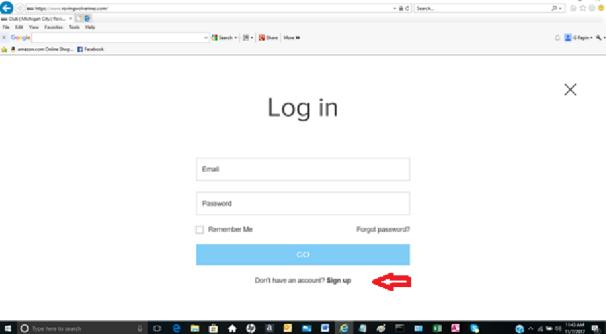
Roving Wolverines Web Site

You must sign up, to create a member account, on the RW website. You only need to create a site member account once. Once you have created an account and the site administrator has approved your request, you will no longer need to go to the "Sign Up" page. You can now use the "Log-in" page, along with your email address and password, and have access to all "Member Only" menu options.

To do this:

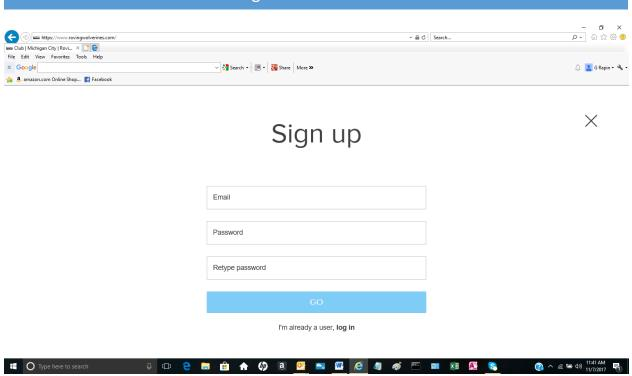
- 1. Go www.rovingwolverines.com.
- 2. Click on the "Login/Sign Up" link on the far right-hand side of the main RW website. The log-in page appears.



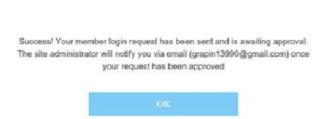


3. On the log-in page, click "Sign Up." The "Sign Up" page appears.

Roving Wolverines Web Site



- 4. Enter <u>your email address that is listed in the RW membership list</u>. Enter a password (twice).
- 5. Click "Go."
- 6. The following message appears "Your member login request has been sent and is awaiting approval. You will be notified via your email address once your request has been approved." Email message sent to you:



X

Roving Wolverines Web Site

7. SUCCESS!!!! You will receive an email from the site administrator stating that you have been approved, as follows:



Your Site Member Request Was Approved

Your request was Approved.

You are now a member of the website: rovingwolverines

Log in using your email and password you chose when you registered for the website to view pages exclusively for Site Members.

Visit Site